

# Roto North America

Excellence in Window & Door Hardware



## X-DRIVE Evolve: OP08 Operators

Roto North America is excited to introduce their NEW X-DRIVE Evolve OP08 Operators that offer an egress solution. Customers can now use a split arm operator in egress applications. In addition, the increased length of the connect arm provides a better mechanical advantage, which results in easier operation. The operators allow for an easy conversion from a standard washability hinge window as only the hinge arms need to be swapped out. In addition, the use of a single arm operator is no longer necessary, reducing SKU's and eliminating a different route location.

### **Egress Solution**

- You can convert a window with washability hinges to egress hinges without requiring a different operator route location
- Elimination of the need to use Single-Arm operator application making manufacturing and installation process more efficient and streamlined
- Elimination of Single Arm operators reducing inventory part numbers

#### **Operational Improvement**

• New system provides improved mechanical advantage resulting in a reduced handle force when operating the window

Part Number	Old Part Number	Description	Box Qty
836097	OP08-7648	OP08 CRS LH NARROW DUAL ARM E OPERATOR	20
836098	OP08-7649	OP08 CRS RH NARROW DUAL ARM E OPERATOR	20
836099	OP08-7650	OP08 SS LH NARROW DUAL ARM E OPERATOR OP08 SS RH NARROW DUAL ARM E OPERATOR OP08 CRS LH SPLIT ARM E OPERATOR	20
836100	OP08-7651		20
836101	OP08-7652		40
836102 836103	OP08-7653 OP08-7654	OP08 CRS RH SPLIT ARM E OPERATOR OP08 SS LH SPLIT ARM E OPERATOR	40 40 40
836104	OP08-7655	OP08 SS RH SPLIT ARM E OPERATOR	40
836105	OP08-7674	OP08 CRS LH DUAL ARM E OPERATOR	20
836106	OP08-7675	OP08 CRS RH DUAL ARM E OPERATOR	20
836107	OP08-7676	OP08 SS LH DUAL ARM E OPERATOR	20
836108	OP08-7677	OP08 SS RH DUAL ARM E OPERATOR OP08 CRS LH HD DUAL ARM E OPERATOR OP08 CRS RH HD DUAL ARM E OPERATOR	20
836109	OP08-7678		20
836110	OP08-7679		20
836111 836112	OP08-7680 OP08-7681	OP08 CN3 NITTID DOAL ANM E OPERATOR OP08 SS RH HD DUAL ARM E OPERATOR	20 20 20
835113	OP05-8043	SASH BRKT, 30MM OVERHEAD DUAL FIX,LH CRS	300
835114	OP05-8044	SASH BRKT, 30MM OVERHEAD DUAL FIX,RH CRS	300
835235	OP05-8045	SASH BRKT, 30MM OVERHEAD DUAL FIX,LH SS	300
835236	OP05-8046	SASH BRKT, 30MM OVERHEAD DUAL FIX,RH SS	300



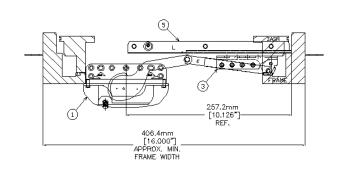
# Roto North America

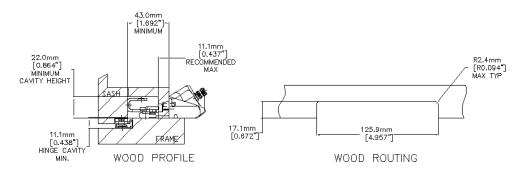
Excellence in Window & Door Hardware

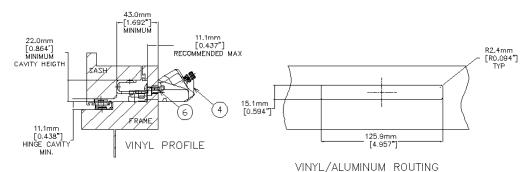


## X-DRIVE Evolve: OP08 Operators

## ROTO X-DRIVE OPOSE SPLIT ARM OPERATOR







#	PART DESCRIPTION	REFERENCE PAGE	QTY		
1	OPO8 SP OPERATOR	PAGE XXX	1		
2	-	-	-		
3	OPERATOR/SASH BRACKET	PAGE XXX	1		
4	OPO8 HANDLE/COVER KIT	PAGE XXX	1		
5	HGO6 HINGE HARDVARE	PAGE XXX	ORNI 332		
6	OP FRAME MOUNT SCREW	PAGE XXX	2		
	NOT SHOWN HARDWARE/OPTIONAL HARDWARE				
7	OPERATOR GASKET	PAGE XXX	1		
в	SASH LIFT	PAGE XXX	1		

- NOTES:

  1. LEFT HAND OPERATOR AND SASH BRACKET SHOWN.
  2. HORIZONTAL MOUNT SCREW NOT USED IN WOOD PROFILE
  3. OPERATOR FOLDING HANDLE NOT SHOWN.
  4. ROTO ENGINEERING TO DETERMINE HARDWARE LOCATION BASED ON REQUESTED CASEMENT PROFILE
  5. OPERATOR CAN BE USED WITH ALL HINGE VARIANTS
- INCLUDING EGRESS

Roto Frank of America, Inc. 14 Inspiration Lane Chester, CT 06412 USA P: 860.526.4996 | F: 860.526.8390